# WYOMING'S EQUALITY PROFILE

### **Quick Facts About Wyoming**

Percent of Adults (18+)
Who are LGBTQ
3.3%

Gallup/Williams 2019

Total LGBTQ Population (13+)

18,000

Williams 2020

Percent of Workforce That is LGBTQ

3%

Census 2018; Williams 2020

Total LGBTQ Workers

10,000


Williams 2020

Percent of LGBTQ Adults (25+) Raising Children

28%

Gallup/Williams 2019

## Wyoming's LGBTQ Policy Tally









MAP's "LGBTQ Policy Tally" examines each state's LGBTQ policy climate, as measured by over 50 pro- or anti-LGBTQ laws and policies. These laws are grouped into seven major categories: relationship and parental recognition; non-discrimination; religious exemptions; LGBTQ youth; healthcare; criminal justice; and the ability for transgender people to correct name and gender markers on identity documents. See the state's full profile for more detailed information.

Scores as of 11/13/2024. For full state profile, visit: https://www.mapresearch.org/equality\_maps/profile\_state/WY

**Recommended citation:** Movement Advancement Project. 2024. "State Equality Profile: Wyoming." https://www.mapresearch.org/equality\_maps/profile\_state/WY. Accessed November 13, 2024.

# **Wyoming's LGBTQ Laws and Policies**

Click on each issue for more information and to see where the state fits into the national landscape.

KEY





Indicates local laws or policies and/or partial law



Enumeration not applicable

Relationship and Parental Recognition	Sexual Orier	ntation	Gender Id e	entity
Relationship and Parental Recognition	Law Exists?	Tally	Law Exists?	Tally
As a result of the 2015 U.S. Supreme Court decision in Obergefell, same-sex couples can marry nationwide and states must extend all the rights and benefits of marriage to same-sex couples. As a result, the following benefits are available to all married same-sex couples on the same basis they are available to married different-sex couples:  Marriage for Same-Sex Couples  Medical Decision-Making Authority for Married Same-Sex Couples  Stepparent Adoption for Married Same-Sex Couples  Joint Adoption for Married Same-Sex Couples	<b>&gt;</b>	1/1	_	-
Second-Parent Adoption for Unmarried Couples	8	0/1	_	_
Confirmatory Adoption	8	0/1	_	_
Voluntary Acknowledgement of Parentage (VAP)	8	0/1	-	-
Family Services Nondiscrimination Laws  Adoption Nondiscrimination Protections for LGBTQ Parents  Foster Care Nondiscrimination Protections for LGBTQ Parents		0/0.5	<b>x</b>	0/0.5
Recognition for Parents Using Assisted Reproduction	<b>Ø</b>	1/1	_	-
State Family Leave Laws  LGBTQ-Inclusive Definitions of Spouse/Partner  LGBTQ-Inclusive Definitions of Children/Parents	8	0/0.5 0/0.5	_	
Subtotal	2/7		0/1	
Relationship and Parental Recognition Total		2	/8	

State Nondiscrimination Laws	Sexual Orier	ntation	n Gender Ident					
State Nondiscrimination Laws	Law Exists?	Tally	Law Exists?	Tally				
As a result of a June 2020 U.S. Supreme Court ruling, people in all states can seek recourse for employment discrimination based on sexual orientation and gender identity through the federal Equal Employment Opportunity Commission and federal courts.								
Employment Nondiscrimination Laws*	8	0/1	8	0/1				
Housing Nondiscrimination Laws*	×	0/1	8	0/1				
Public Accommodations Nondiscrimination Laws*		0/1	8	0/1				
Credit and Lending Nondiscrimination Laws	8	0/1	8	0/1				
Nondiscrimination Policies for State Employees	8	0/0.5	8	0/0.5				
Negative Law: State Bans Cities and Counties from Passing Nondiscrimination Laws	No Negative 0/-1 Law		No Negative Law	0/-1				
Negative Law: State Bans Transgender People From Using Bathrooms or Facilities Consistent With Their Gender Identity In Government-Owned Buildings			No Negative Law	0/-1				
Negative Law: State Explicitly Defines "Sex" Throughout State Law To Exclude Transgender People			No Negative Law	0/-1				
Subtotal	0/4.5		0/4.5					
Nondiscrimination Total		0.	/9					

 $^*$ If state lacks statewide law, tally looks at local Nondiscrimination ordinances in employment, housing,  $\underline{and}$  public accommodations and provides partial points based on percent of LGBTQ population covered by local laws.

Daliaia va Evamentia e Lavos	Sexual Orienta	tion	Gender Identity		
Religious Exemption Laws	Law Exists?	Tally	Law Exists?	Tally	
Negative Law: Broad "RFRA" or Religious Exemption Law	No Negative Law	0/-0.5	No Negative Law	0/-0.5	
Negative Law: Targeted Religious Exemption for Child Welfare Services	No Negative Law	0/-1	No Negative Law	0/-1	
Negative Law: Targeted Religious Exemption for Medical Professionals	No Negative Law	0/-1 No Negative Law		0/-1	
Negative Law: Targeted Wedding Services					
Private Wedding Services	No Negative Law 0/-0.5		_	_	
State and Local Officials Providing Marriage Licenses	No Negative Law	0/-0.5	_	_	
Subtotal	0/-3.5	0/-3.5			
Religious Exemption Laws Total 0/-6					

LGBTQ Youth Laws and Policies		tation	Gender Ide	ntity
LGBTQ Youth Laws and Policies	Law Exists?	Tally	Law Exists?	Tally
Nondiscrimination Laws and Policies Covering LGBTQ Students	*	0/1	8	0/1
Anti-Bullying Laws and Policies Covering LGBTQ Students	8	0/1	8	0/1
Negative Law: Laws Banning Local Schools and Districts from Passing LGBTQ Nondiscrimination and/or Anti-Bullying Policies	No Negative Law	0/-1	No Negative Law	0/-1
State Curricular Standards Required to Be LGBTQ-Inclusive	<b>×</b>	0/1	8	0/1
Negative Law: "Don't Say Gay" Law Barring or Explicitly Restricting Educators From Discussing LGBTQ People or Issues in Schools	No Negative Law	0/-1	No Negative Law	0/-1
Negative Law: State Law Requires Parental Notification of LGBTQ-Inclusive Curricula and Allows Parents to Opt Children Out	NEGATIVE LAW	-1/-1	NEGATIVE LAW	-1/-1
Negative Law: State Law Restricts Discussions of "Homosexuality" in Specific School Subjects	No Negative Law	0/- 0.5	-	-
Negative Law: State Law Prevents Transgender Students from Participating in Sports Consistent With Their Gender Identity	-	-	NEGATIVE LAW	-1/-1
Negative Law: State Law Prevents Transgender Students from Using School Facilities Consistent With Their Gender Identity	ı	ı	No Negative Law	0/-1
Negative Law: Forced Outing of Transgender Youth in Schools	ı	ı	No Negative Law	0/-1
Conversion Therapy Ban Covering LGBTQ Youth	*	0/1	8	0/1
Protections for LGBTQ Youth in the Child Welfare System	<b>②</b>	1/1	8	0/1
Subtotal	0/5		-2/5	
LGBTQ Youth Laws Total		-2/	10	



Healthcare Laws and Policies		ntation	Gender Identity	
Healthcare Laws and Policies	Law Exists?	Tally	Law Exists?	Tally
Private Health Insurance Nondiscrimination Laws	8	0/1	8	0/1
Negative Law: Ban on Best Practice Medical Care for Transgender Youth	-	_	NEGATIVE LAW	-1/-1
"Shield" Laws Protecting Access to Transgender Health Care	-	_	8	0/1
Health Insurance Providers Banned from Excluding Coverage for Transgender-Specific Care	_	_	8	0/1
State Medicaid Policy Related to Coverage for Transgender People	_	_	8	0/1
Transgender Inclusive Health Benefits for State Employees	-	_	8	0/0.5
Data Collection				
LGBTQ Adults	8	0/0.5	8	0/0.5
LGBTQ Youth	8	0/0.5	8	0/0.5
Fertility Treatment Coverage in Private Insurance	8	0/1	8	0/1
Fertility Treatment Coverage in Medicaid	8	0/0.5	8	0/0.5
Fertility Preservation Coverage in Private Insurance	_	_	×	0/1
Fertility Preservation Coverage in Private Insurance	_	_	*	0/0.5
Subtotal	0/3.5		-1/8.5	
Healthcare Total	-1/12			

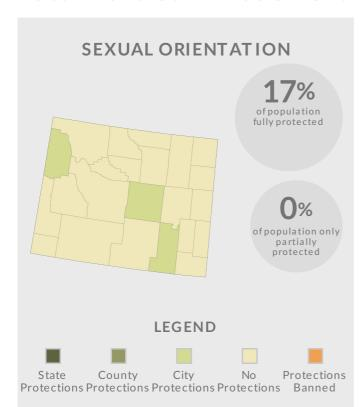
Criminal Justice Laws and Policies	Sexual Orientation		Gender Identity	
Criminal Justice Laws and Policies	Law Exists?	Tally	Law Exists?	Tally
Hate Crime Law Covering LGBTQ People	*	0/1	*	0/1
Ban on Panic Defense	8	0/1	8	0/1
Jury Service Nondiscrimination	8	0/1	8	0/1
Negative Law: HIV Criminalization Law	No Negative Law	No Negative Law 0/-1		0/-1
Negative Law: Restrictions on Drag Performances	No Negative Law	0/-1	No Negative Law	0/-1
Subtotal	0/3 0/3			
Criminal Justice Total	0/6			

Ability for Transgender People to Correct	Sexual Orien	tation	Gender Identity	
Name and Gender Marker on Identity Documents	Law Exists?	Tally	Law Exists?	Tally
Changing Gender Marker on Driver's Licenses	-	-	0	0.75/1
Changing Gender Marker on Birth Certificates	-	-	0	0.5/1
Gender Neutral Options				
"X" Option on Driver's Licenses	_	_	8	0/0.5
"X" Option on Birth Certificates	_	_	8	0/0.5
Name Change Process	-	_	NEGATIVE LAW	-1/1
Subtotal	- 0.25/4			
Identity Documents Total	0.25/4			



Grand Totals	Sexual Orientation Policy Tally	Gender Identity Policy Tally	Overall Tally
Totals 2/23		-2.75/26	-0.75/49
Ratings	LOW	NEGATIVE	NEGATIVE

### **Local Nondiscrimination Ordinances**

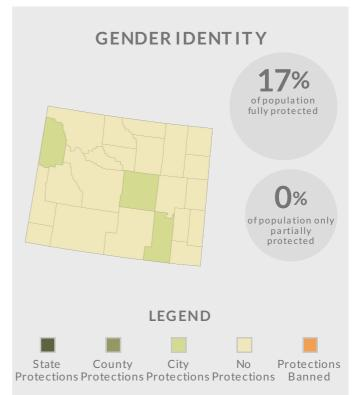


County map only shows areas with full protections for sexual orientation (i.e., discrimination prohibited in private employment, housing, and public accommodations)

### CITY AND COUNTY NUMBERS:

- **0** counties out of **23** have an ordinance prohibiting discrimination based on sexual orientation in private employment, housing, and public accommodations (full protections).
- **3** cities have an ordinance prohibiting discrimination based on sexual orientation in private employment, housing, and public accommodations (full protections).
- **0** municipalities, not including those listed above, have an ordinance prohibiting discrimination based on sexual orientation in private employment, housing, or public accommodations (only partial protections). See table below.
- 17% of the state population is protected against discrimination based on sexual orientation in private employment, housing, and public accommodations (full protections).

An additional **0%** of the state population is protected against discrimination based on sexual orientation in private employment, housing, or public accommodations (only partial protections).



County map only shows areas with full protections for gender identity (i.e., discrimination prohibited in private employment, housing, and public accommodations)

### **CITY AND COUNTY NUMBERS:**

- **0** counties out of **23** have an ordinance prohibiting discrimination based on gender identity in private employment, housing, and public accommodations (full protections).
- **3** cities have an ordinance prohibiting discrimination based on gender identity in private employment, housing, and public accommodations (full protections).
- **0** municipalities, not including those listed above, have an ordinance prohibiting discrimination based on gender identity in private employment, housing, or public accommodations (only partial protections). See table below.
- 17% of the state population is protected against discrimination based on gender identity in private employment, housing, and public accommodations (full protections).

An additional **0%** of the state population is protected against discrimination based on gender identity in private employment, housing, or public accommodations (only partial protections).

#### CITY AND COUNTY LISTING:

	Fully inclusive	Local Sexual Orientation Protections			Local Gender Identity Protections		
	SO/GI protections	Employment	Housing	Public Accom.	Employment	Housing	Public Accom.
Casper	<b>Ø</b>	<b>Ø</b>	<b>Ø</b>	<b>②</b>	<b>②</b>	<b>Ø</b>	<b>②</b>
Jackson	<b>©</b>	<b>©</b>	<b>Ø</b>	<b>②</b>	<b>②</b>	<b>Ø</b>	<b>Ø</b>
Laramie	<b>©</b>	<b>②</b>	<b>Ø</b>	<b>Ø</b>	<b>②</b>	<b>Ø</b>	<b>Ø</b>

• Local ordinance does not provide this protection, but county/state does

- Local ordinance provides this protection

**NOTE:** Only jurisdictions with ordinances that prohibit discrimination in private employment are listed. Other localities may have executive orders that apply to government employees and these are not listed. The level of enforcement of these ordinances may vary by jurisdiction. This information is constantly changing, and we welcome suggestions for additions or changes. For questions regarding ordinances or any other aspect of the state profile, please contact MAP at <a href="mailto:info@mapresearch.org">info@mapresearch.org</a>.

This data was collected in collaboration with the Equality Federation and Wyoming Equality and is maintained by MAP.

# **Local Conversion Therapy Ordinances**

